



Date: 31st May, 2023

BSE Limited,	National Stock Exchange of India Ltd.,				
PhirozeJeejeebhoy Towers,	Exchange Plaza, C-1, Block G, Bandra Kurla				
Dalal Street, Mumbai – 400 001	Complex, Bandra (E), Mumbai - 400 051				

Scrip Code: 540879 Symbol: APOLLO ISIN: INE713T01028

Dear Sir(s),

#### **Sub: Investors Presentation.**

With reference to the captioned subject, please find attached the Investors Presentation. The same is published on the website of the Company at <a href="www.apollo-micro.com">www.apollo-micro.com</a> under investors section.

We Request you to kindly take on record the information and disseminate the same.

Thanking You Yours Faithfully For Apollo Micro Systems Limited

Karunakar Reddy Baddam Managing Director (DIN: 00790139)

Encl: As mentioned above.



# EARNINGS UPDATE AND SHAREHOLDERS' LETTER

## Q4 FY23 | MAY 31, 2023

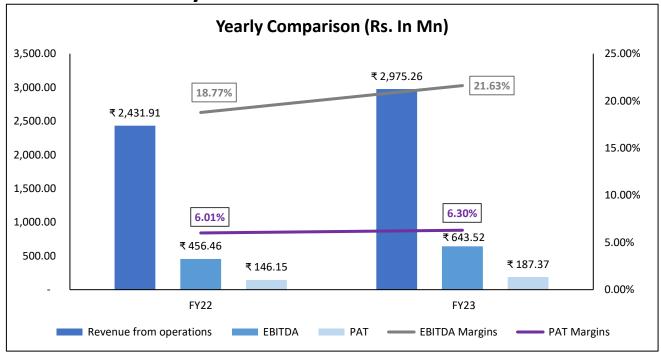
## In This Report, We Cover

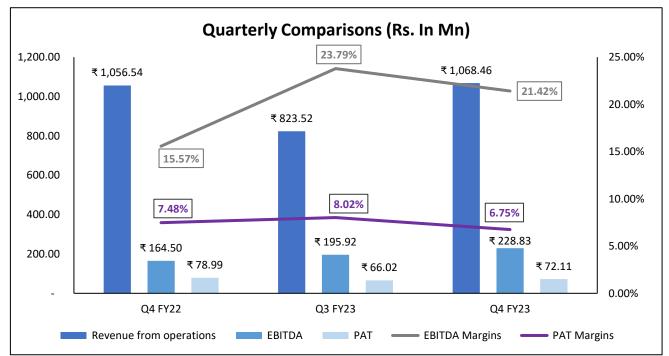
- 1. About Us
- 2. Our Key Differentiator
- 3. Key Financial Metrics
- 4. Consolidated Financial Statement
- 5. Business Update
- 6. Management Commentary
- 7. Management Guidance



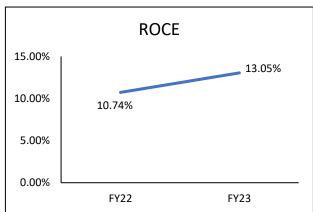
Ab	out us:							
	Apollo Micro Systems Limited (AMS) has become one of the leading companies in the Indian Defence sector for electronic manufacturing, hardware designing, weapon integration, and platform integration.							
	AMS specializes in the design, development, and sale of high-performance solutions that are critical for missions and time-sensitive operations.							
	Company's products are used across multiple industries including Aerospace System Ground Defence, Space, Avionics Systems, Homeland Security, and Transportation.							
	AMS's manufacturing facility is located in Hyderabad and has a built-up area of 55,000 sq.ft. with a team of 300+ employees, including 150+ employees in R&D.							
Ou	r Key Differentiator:							
	Over 38 years of experience in the Design, Development and Assembly of Custom-Built Electronics and Electro-mechanical solutions.							
	AMS provides a gamut of products and services which includes designing, electronic manufacturing services, PCB fabrication, embedded software design and development circuit board assembly, hardware design services, concept-to-product development, hos interface development, and custom-built electronic systems.							
	Company's manufacturing plant boasts a full-fledged ESS testing facility, and the inspection is in line with DGQA standards.							
	ISO, CEMILAC certified and DRDO approved partner with key roles in multiple ongoing defence programmes.							
	AMS actively invests an average of 7-8% of the revenue in R&D for developing and testing critical components under DRDO programmes. Some of the key strategic projects are mentioned below:							
	1. Universal Homming System for Light & Heavy Weight Torpedoes							
	2. Landing Gear Actuators for Avionic Platforms							
	3. Digital RF Seeker Signal Processor							
	4. Integrated Guidance Kit for Various Platforms							
	5. Under Water Mines							
	Company's clientele consists of prominent government institutions such as the DRDO, Indian Army, Indian Navy, DPSU's, as well as private players like Adani, L&T and many more.							

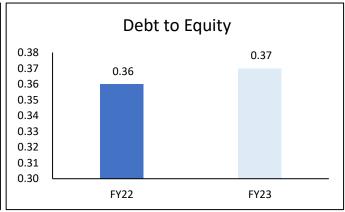
## **Consolidated Key Financial Metrics:**





#### **Balance Sheet Ratios:**





## **Consolidated Financial Summary:**

#### **Income Statement:**

Particulars (Rs. Mn)	Q4 FY23	Q4 FY22	YoY%	Q3 FY23	FY23	FY22	YoY%
Revenue from Operations	1,068.46	1,056.54	1.13%	823.52	2,975.26	2,431.91	22.34%
Other Income	0.05	0.30		3.40	8.24	7.59	
Total Revenue	1,068.51	1,056.83		826.92	2,983.50	2,439.51	
Total Expenses excluding Depreciation, Amortization & Finance Cost	839.62	892.03		627.60	2,331.75	1,975.45	
EBITDA*	228.83	164.50	39.11%	195.92	643.52	456.46	40.98%
EBITDA Margin (%)	21.42%	15.57%		23.79%	21.63%	18.77%	
Depreciation & Amortization	26.44	23.90		26.30	103.66	89.77	
Finance Cost	74.98	52.80		63.46	226.29	171.78	
PBT & Exceptional Items	127.47	88.10		109.56	321.79	202.51	
Exceptional Items	14.19	•		18.03	32.22	-	
PBT	113.27	88.10		91.53	289.57	202.51	
Tax	41.16	9.11		25.51	102.20	56.36	
PAT	72.11	78.99	(8.70%)	66.02	187.37	146.15	28.20%
PAT Margin %	6.75%	7.48%		8.02%	6.30%	6.01%	
Diluted EPS	3.47	3.80		3.18	9.02	7.04	

<sup>\*</sup>EBITDA is calculated excluding Other Income

## **Balance sheet:**

Particulars (Rs. Mn)	As on 31.03.23	As on <b>31.03.22</b>		
Assets				
Non-current assets				
Property, plant and equipment	1,048.12	858.85		
Capital WIP	316.37	296.25		
Goodwill	0.19	0.19		
Intangible Assets	1.17	1.76		
Rights of Use Assets	11.83	-		
Financial Assets				
-Other Financial Assets	-	-		
Other non-current assets	15.24	5.39		
Total non-current assets	1,392.90	1,162.43		
Inventories	3,415.30	2,961.56		
Financial Assets				
-Investments	-	-		
-Trade Receivables	1,465.95	1,364.08		
-Cash & Cash equivalents	2.49	3.43		
-other bank balances	180.52	158.86		
Loans	7.34	1.72		
Other current assets	461.81	339.98		
Total current assets	5,533.41	4,829.63		
TOTAL ASSETS	6,926.31	5,992.05		

Particulars (Rs. Mn)	As on 31.03.23	As on 31.03.22					
Equity & liabilities							
Equity							
Equity share capital	207.64	207.64					
Other equity	3,627.28	2,985.46					
NCI	7.10	7.22					
Total equity	3,842.01	3,200.32					
Financial Liabilities							
-Borrowings	18.66	6.71					
-Lease Liabilities	8.46	-					
Other financial liabilities	-	_					
Provisions	2.43	8.84					
Deferred tax liabilities	265.07	197.71					
Total non-current liabilities	294.62	213.26					
Financial Liabilities							
-Borrowings	1,398.45	1,145.62					
-Lease Liabilities	-	-					
-Trade Payable	1,122.88	1,280.56					
Other Financial Liabilities	99.31	85.78					
Current tax liabilities	50.27	46.34					
Provisions	12.05	2.55					
Other Current liabilities	106.73	17.62					
Total current liabilities	2,789.69	2,578.47					
TOTAL EQUITY & LIABILITIES	6,926.31	5,992.05					

### **Business Updates:**

Company has	Purchased	2.5	Acres	Land	from	Telangana	State	Industrial	Infrastructure
Corporation Li	mited.								

- Board approved a stock split in the ratio of 10 for 1, the record date was set for 4<sup>th</sup> May 2023.
- In Q4 FY23, the company received projects worth Rs 43.98 Crores
- A Retired Senior Naval officer has joined AMS as President (Strategic Projects). The appointment will be effective from 1st July 2023.

### **Management Commentary:**

#### Commenting on AMS's performance, management team stated:

"We are pleased to report a successful year for Apollo Micro Systems Ltd. We achieved strong financial results and made significant progress in our operations during the year.

In FY23, AMS clocked revenue of **Rs. 2,975.26 Mn**, representing a **22.34**% increase YoY, on the back of an increase in the orders executed. Our EBITDA margins grew to **21.63**% from **18.77**% in FY22 on the back of lower material cost and continued focus on efficient cost management. Net income for the year was **Rs. 187.37 Mn**, a **28.20**% increase over the prior year. In Q4 FY23, revenue from operations stood at **Rs. 1,068.46 Mn** and EBITDA at **Rs. 228.83 Mn** with EBITDA Margins growing at **585 bps** YoY. PAT Margins reduced to **6.75**% from **7.48**% due to **exceptional item of Rs. 14.19 Mn** representing custom duty along with accrued interest for non-fulfilment of export obligation under EPCG Scheme opted in 2014-15.

Our management team recognizes the critical role of R&D in shaping the future of defence technologies. We invest in top talent, state-of-the-art facilities, and advanced research capabilities to foster a culture of innovation and excellence. Our research and development efforts alongside DRDO are yielding positive results. As a result, successful programmes would go into the production phase in upcoming years that will generate multiple new orders.

We take pride in our strong and enduring relationships with our customers, which are built on trust, reliability, and customer-centricity. We have worked closely with our customers to understand their unique requirements and provide them with innovative and customized solutions. As a forward-thinking defence company, we have been actively pursuing strategic initiatives to drive growth and enhance our competitive advantage. We have been investing in technology upgradation, innovation, and diversification to expand our product portfolio and address emerging defence needs.

I would like to thank our shareholders, customers, DRDO and employees for their continued support. We look forward to another successful year ahead and remain committed to delivering value and growth for our shareholders."

## **Management Guidance:**

- Revenue is expected to grow by 45%-50% in FY24 led by growth opportunities in Defence and key interest of Indian Government to enhance Defence production and capability of domestic market.
- EBITDA margins are expected to be in the corridor of 22%-23% led by increasing in scale of operations.
- Company is anticipating a healthy growth in the order book from recent orders released to various Defence PSUs.

#### **Disclaimer:**

Certain statements in this document may be forward looking statements. Such forward-looking statements are subject to certain risks and uncertainties like government actions, local political or economic developments, technological risks, and many other factors that could cause our actual results to differ materially from those contemplated by the relevant forward looking statements. Apollo Micro Systems Limited will not be in any way responsible for any action taken based on such statements and undertakes no obligation to publicly update these forward-looking statements to reflect subsequent events or circumstance

#### **Contact Details:**

**Apollo Micro Systems Itd** 

CIN: L72200TG1997PLC026556

Regd. Off: PLOT NO 128/A, ROAD NO. 12, BEL ROAD IDA MALLAPUR, UPPAL MANDAL NA HYDERABAD Rangareddi

TG 500076

Contact: +914027167000 - 99

Email: cs@apollo-micro.com

Krunal Shah/Naman Maheshwari

**Captive IR Strategic Advisors Pvt. Ltd.** 

Contact: +919372467194

Email: Krunal@cap-ir.com/naman@cap-ir.com